

# خطوات ارسال بحث الى موقع مجلة وادي الرافدين لعلوم البحار

## Mesopotamian Journal of Marine Sciences

[Home](#) [Editorial Team](#) [For Authors](#) [For Reviewers](#) [Current](#) [Archives](#) [Contact](#)

[Search](#)

### About the Journal

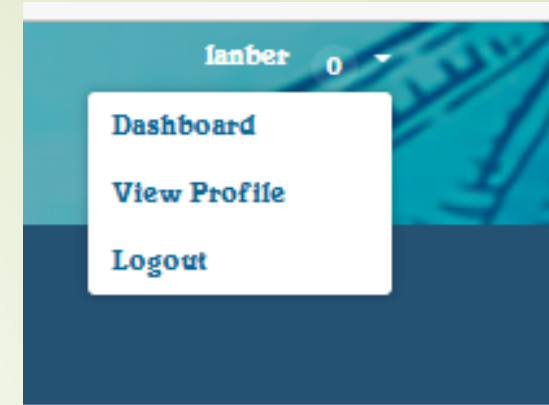
Mesopotamian Journal of Marine Sciences (MJMS) is a scientific and open access journal. Publishing under the license of Creative Commons Attribution 4.0 International (CC-BY), this journal is published biannually by the Marine Science Center, University of Basrah, Iraq, since 1982. MJMS publishes original articles, review papers, and case reports in the field of marine science. We used Turnitin program to prevent plagiarism and to ensure the originality of our submitted manuscripts. A double-blind peer-reviewing system is also used to assure the quality of the publication.

### Current Issue




# الدخول من رابطك المجلة

<http://mjms.uobasrah.edu.iq/index.php/mms/index>



بعد التسجيل ...  
نختار Make Submissions



# تكملة المعلومات المطلوبة

## Mesopotamian Journal of Marine Sciences

[About the Journal](#)[Editorial Team](#)[For Authors](#)[For Reviewers](#)[Current](#)[Journal Policies](#)[Publication Ethics](#)[Contact](#)

[Logout](#)

[Home](#) / [Submissions](#)

### Submissions

[Make a new submission](#) or [view your pending submissions](#).

#### Submission Preparation Checklist

As part of the submission process, authors are required to check off their submission's compliance with all of the following items, and submissions may be returned to authors that do not adhere to these guidelines.

✓

The submission has not been previously published, nor is it before another journal for consideration (or an explanation has been provided in Comments to the Editor).

✓

The submission file is in OpenOffice, Microsoft Word, or RTF document file format.

Make a Submission

Information

[For Readers](#)

[For Authors](#)

[For Librarians](#)

# Start

## Submit an Article

**Submit an Article**

1. Start

2. Upload Submission

3. Enter Metadata

4. Confirmation

5. Next Steps

**Section**  

▼

Articles must be submitted to one of the journal's sections. \*

**Submission Requirements**  
You must read and acknowledge that you've completed the requirements below before proceeding.

☐

The submission has not been previously published, nor is it before another journal for consideration (or an explanation has been provided in Comments to the Editor).

☐

The submission file is in OpenOffice, Microsoft Word, or RTF document file format.

☐

Where available, URLs for the references have been provided.

☐

The text is single-spaced; uses a 12-point font; employs italics, rather than underlining (except with URL addresses); and all illustrations, figures, and tables are placed within the text at the appropriate points, rather than at the end.

☐

The text adheres to the stylistic and bibliographic requirements outlined in the Author Guidelines.

**Comments for the Editor**

### Corresponding Contact\*

- Yes, I would like to be contacted about this submission.
- Yes, I agree to have my data collected and stored according to the [privacy statement](#).

**Save and continue**

# Upload Submission

**Submit an Article**

1. Start **2. Upload Submission** 3. Enter Metadata 4. Confirmation 5. Next Steps

Files [Add File](#)


Upload any files the editorial team will need to evaluate your submission. [Upload File](#)


[Save and continue](#) [Cancel](#)

نضغط على  
كلمة SAVE  
بعد كل خطوة

1. Start **2. Upload Submission** 3. Enter Metadata 4. Confirmation 5. Next Steps

Files [Add File](#)

 abstract.docx [Edit](#) [Remove](#)

 What kind of file is this? [Article Text](#) [Other](#)

[Save and continue](#) [Cancel](#)

تم تحميل البحث في موقع المجلة  
يمكن حذفه او تعديله

## Submit an Article

1. Start

2. Upload Submission


3. Enter Metadata

4. Confirmation

5. Next Steps

### Files

Add File

 abstract.docx

Article Text

Edit

Remove

Save and continue

Cancel

الضغط  
على  
حفظ

3

## Submit an Article

1. Start 2. Upload Submission 3. Enter Metadata 4. Confirmation 5. Next Steps

Prefix

Exampler: A, The

Title \*

Subtitle

Abstract \*

Evapotranspiration transfers volatile hydrocarbons

## List of Contributors

[Add Contributor](#)

Name	E-mail	Role	Primary Contact	In Browse Lists
L.J. Anber	anberjazim@gmail.com	Author	<input checked="" type="checkbox"/>	<input checked="" type="checkbox"/>

## Additional Refinements

## Keywords

Add additional information for your submission. Press 'enter' after each term.

[Save and continue](#)[Cancel](#)

إضافة عنوان  
البحث  
الخلاصة

اضافة اسماء الباحثين  
مكان العمل والايمل  
وبعدها حفظ



## Submit an Article

1. Start

2. Upload Submission

3. Enter Metadata

4. Confirmation

5. Next Steps

Your submission has been uploaded and is ready to be sent. You may go back to review and adjust any of the information you have entered before continuing. When you are ready, click "Finish Submission".

[Finish Submission](#)

[Cancel](#)

## Submit an Article

1. Start

2. Upload Submission

3. Enter Metadata

4. Confirmation

5. Next Steps

### Submission complete

Thank you for your interest in publishing with Mesopotamian Journal of Marine Sciences.

#### What Happens Next?

The journal has been notified of your submission, and you've been emailed a confirmation for your records. Once the editor has reviewed the submission, they will contact you.

For now, you can:

- [Review this submission](#)
- [Create a new submission](#)
- [Return to your dashboard](#)



Dankie Gracias  
Спасибо Thank You  
Merci Takk  
Köszönjük Terima kasih  
Grazie Dziękujemy Děkojame  
Ďakujeme Vielen Dank Paldies  
Kiitos Tāname teid 谢谢  
شكراً Tak  
感謝您 Obrigado Teşekkür Ederiz  
Σας Ευχαριστούμ 감사합니다  
ขอบคุณ  
Bedankt Děkuje vám  
ありがとうございます  
Tack